CLEMCO® Classic Blast Machines



Classic Clemco – Tough, Reliable, Quality Blast Machines

Semi-elliptical head for larger storage of abrasive.

Urethane-coated pop-up valve with external sleeve for long life and fast pressurization.

Large 6" x 8" inspection door for easy access to inside.

Heavy-gauge construction pressure vessel fabricated for rugged field service. Built to ASME standards. Most models registered in most Canadian provinces.

Conical 35° bottom ensures total use of abrasive and — uninterrupted abrasive flow.

45° abrasive flow into air stream – the natural way to uniformly mix air and abrasive. Eliminates premature wear found in 90° systems. A tough stainless steel plate meters precisely. Clean-out provides access to foreign matter.



Built to offer years of reliable service.

Self-cleaning exhaust muffler greatly reduces bleed-off noise.

Pop-up valve umbrella (optional) relieves load pressure, when hopper is in place.

Fast, safe TLR remote controls with solid brass valves built for years of dependability.

Chrome-plated forged brass ball valve with brass body for durability and long service life.

Flexible pusher line guarantees air flow without pressure loss caused by elbows; and eases valve replacement.

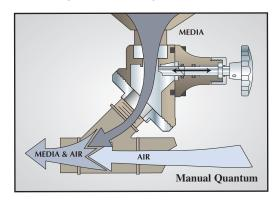
Compressed Air and Abrasive Consumption

Pressure at the Nozzle (psi)							Air (in cfm)		
Nozzle Orifice	50	60	70	80	90	100	125	140	Abrasive & HP requirements
N- O	11	13	15	17	18.5	20	25	28	Air (cfm)
No. 2	.67	.77	.88	1.01	1.12	1.23	1.52	1.70	Abrasive (cu.ft./hr
(1/8")	67	77	88	101	112	123	152	170	& Lbs/hr)
	2.5	3	3.5	4	4.5	5	5.5	6.2	Compressor hp
	26	30	33	38	41	45	55	62	Air (cfm)
No. 3	1.50	1.71	1.96	2.16	2.38	2.64	3.19	3.57	Abrasive (cu.ft./hr
(3/16")	150	171	196	216	238	264	319	357	& Lbs/hr)
(3. 1.5)	6	7	8	9	10	10	12	13	Compressor hp
	47	54	61	68	74	81	98	110	Air (cfm)
No. 4	2.68	3.12	3.54	4.08	4.48	4.94	6.08	6.81	Abrasive (cu.ft./hr
(1/4")	268	312	354	408	448	494	608	681	& Lbs/hr)
,	11	12	14	16	17	18	22	25	Compressor hp
No. 5	77	89	101	113	126	137	168	188	Air (cfm)
No. 5	4.68	5.34	6.04	6.72	7.40	8.12	9.82	11.0	Abrasive (cu.ft./hr
(5/16")	468	534	604	672	740	812	982	1100	& Lbs/hr)
` '	18	20	23	26	28	31	37	41	Compressor hp
	108	126	143	161	173	196	237	265	Air (cfm)
No. 6	6.68	7.64	8.64	9.60	10.52	11.52	13.93	15.60	Abrasive (cu.ft./hr
(3/8")	668	764	864	960	1052	1152	1393	1560	& Lbs/hr)
	24	28	32	36	39	44	52	58	Compressor hp
	147	170	194	217	240	254	314	352	Air (cfm)
No. 7	8.96	10.32	11.76	13.12	14.48	15,84	19.31	21.63	Abrasive (cu.ft./hr
(7/16")	896	1032	1176	1312	1448	1584	1931	2163	& Lbs/hr)
, ,	33	38	44	49	54	57	69	77	Compressor hp
	195	224	252	280	309	338	409	458	Air (cfm)
No. 8	11,60	13.36	15.12	16.80	18.56	20,24	24.59	27.54	Abrasive (cu.ft./hr
(1/2")	1160	1336	1512	1680	1856	2024	2459	2754	& Lbs/hr)
· · · · · ·	44	50	56	63	69	75	90	101	Compressor hp


CLEMCO ABRASIVE METERING VALVES Application Guide								
Model/ Description	Standard Equipment on:	Stock No.	Manual or Pneumatic	Remote Control Type	Applications (abrasives/media)			
MSV	1/2 and 1 cuft Classic machines	01247	Manual	Pressure-Release	Expendable mineral and slag abrasives; not recommended for use with fine mesh media or glass bead			
LPV	Lo-Pot machines	05680	Manual	Pressure-Release	Expendable mineral and slag abrasives			
FSV	Classic blast machines, 2 cuft and larger	02427	Manual	Pressure-Release	Expendable mineral and slag abrasives; not suitable for metallic media			
Manual Quantum Valve (MQV)	Contractor and Classic machines, 2 cuft and larger	22845	Manual	Pressure-Release	All common abrasives: mineral, slag, or metallic			
Auto Quantum Valve (AQV)	Contractor and Classic pressure-hold remotes or ACS	24447	Pneumatic	Pressure-hold or pressure-release and abrasive cut-off system	All common abrasives: mineral, slag, or metallic; requires 80 psi to fully open plunger			

Metering Valves — Precise Abrasive Metering

One of the most important features of the blast machine is the abrasive metering valve. Selecting the right valve for your application is the key to productivity and efficiency. The FSV, Manual Quantum, and Auto Quantum valves are designed to feed abrasive into the air stream at 45 degrees. This design feature eliminates turbulence, minimizes wear on fittings, and ensures smooth, consistent flow.



The Manual Quantum valve handles all types of media; minerals, slags, and metallic. Its design allows for precise metering and easy maintenance. The Quantum fits machines from 2-cubic feet to 20-cubic feet capacity.



The Auto Quantum is used for pressure-hold systems and pressure-release systems with abrasive cut-off. Abrasive cut-off permits shutting off abrasive to blow down the surface with air. Available in both pneumatic and electric.



The FSV, an original Clemco design, is the triedand-true work horse of the industry. It is among the most imitated Clemco components. It is standard on machines from 2-cubic feet to 20-cubic feet capacity.



The MSV is a manual valve suited for expendable media; it is used on our 1/2-and 1-cubic foot machines.



The LPV is a low-profile valve for mineral and slag abrasives; it is used on Lo-Pots.

CLEMCO Classic

Blast Machine Systems

Rugged, Reliable, Proven

More than fifty years of reliable field service have made Clemco blast machines the preferred equipment for industrial blasting and painting contractors.

Clemco machines are built tough to endure real world use. With wear-parts positioned for quick replacement, Clemco blast machines virtually eliminate downtime, so they spend more time at the job site; less time in the shop.

Choose from 1/2-cu. ft. to 20-cu. ft. capacity, in portable or stationary models — blast machine only or machine system.

Take the guesswork out of buying a blast machine by ordering a complete system, which includes the blast machine, remote controls, nozzle, couplings, blast hose, Apollo helmet, air filter, and spare parts — everything but the compressed-air components and abrasive.

BLAST MACHINE CONSTRUCTION

- Pressure vessels built to ASME code. Most models registered in most Canadian provinces.
- Concave head stores abrasive for loading.
- Conical bottom ensures smooth abrasive flow and complete emptying.
- Large inspection door for access to the interior.
- Wear-resistant urethane-coated pop-up valve seals tight and lasts longer.

BLAST MACHINES FOR INDUSTRIAL APPLICATIONS

Stationary models are suitable for industrial use in blast rooms or for other applications requiring a large volume, yet economical, blast machine. Stationary machines adapt to fixed sites or to custom truck (or trailer) mounted systems.

Model 3680*

20 cubic foot capacity



Clemco's smaller machines are light, transportable, and industrial quality.

Model 1028

1/2 cubic foot capacity

Model 1042

1 cubic foot capacity

Tall and slim, can be moved empty with ease from blast site to blast site.



Complete System Clemco's fully equipped and accessorized systems offer everything needed to blast except air and

abrasive.



^{*} Machines available with alternate metering valves. See application guide on page 3.

Blast Machines with a working pressure of 150 psi.



Decades of experience enable Clemco to produce blast machines suitable for a wide range of jobs.

Model 1642*

2 cubic foot capacity

Model 1648*

3 cubic foot capacity

A mid-size blast machine, a favorite of rental yards.



Model 2452*

6 cubic foot capacity

This larger capacity blast machine is the obvious choice for professional blasting contractors, shipyards, railcar re-man facilities and large scale industrial production.




150 psi

Working

Pressure.

7 cubic foot capacity

Model 3054*



Model 2463*

8 cubic foot capacity

Dual blast chambers permit continuous blasting. The 8 cuft machine can be equipped with twin outlets allowing two operators to work without interruption.

Model 2443

6 cubic foot capacity

The lower height of the Lo-Pot Blast Machines eases abrasive loading.

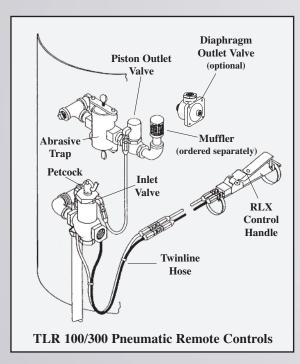


Remote Controls — Critical Operator Safety Accessory

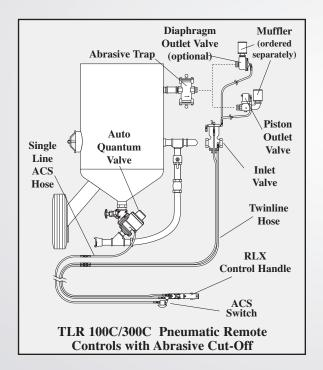
OSHA's requirements for remote-controlled blasting safety lie at the heart of Clemco Remote Control Systems:

"Abrasive blast cleaning nozzles shall be equipped with an operating valve which must be held open manually..." OSHA 1926.302 (b) (10) and 29CFR 1910.244 (b)

"A 'deadman' control device shall be provided at the nozzle end of the blasting hose ...to provide direct cut-off (of abrasive to the blast hose) in the event the blaster loses control of the hose..." OSHA 1915.34 (c) (1) (iv)

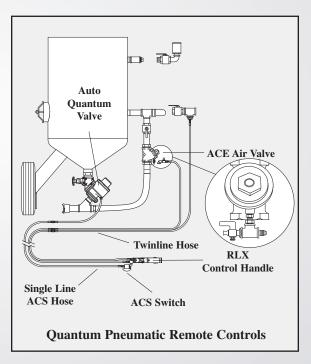


The Clemco **TLR 100** and 300 pressure-release pneumatic systems operate on the return-air principle. A handle installed at the nozzle connects pneumatically to inlet and outlet valves on the blast machine. With the safety petcock on the inlet valve closed, the operator depresses the handle which opens the inlet valve and closes the outlet to start blasting; releasing the handle reverses the process and blasting stops. This safety system stops blasting should the operator lose control of the nozzle. And when the blast session is over, the safety petcock is opened to prevent activation, even when the handle is depressed. The diaphragm outlet valve is recommended for aggressive or fine-mesh abrasive applications.

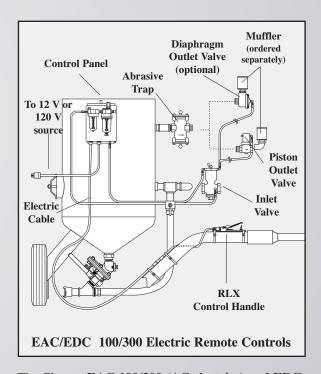


The Clemco TLR 100C and 300C pressure-release pneumatic systems feature an abrasive cut-off system (ACS), which permits the operator to shut-off the abrasive flow for clearing the blast hose and for blowing down the surface after blasting. These remote control systems include inlet and outlet valves, abrasive trap, self-cleaning muffler that reduces air exhaust noise, and the air-operated normally-closed Quantum abrasive metering valve.





For applications that require frequent starts and stops, machines should be equipped with **Quantum pressure-hold pneumatic remote controls**, which keep the blast machine under pressure but allow the operator to start and stop blasting as frequently as needed. The machine is pressurized and depressurized manually, and the remote control handle controls the on/off of the abrasive and air independently. These systems are available in pneumatic and electric models.



The Clemco EAC 100/300 (AC electrics) and EDC 100/300 (DC electrics) pressure-release electric remote control systems are available for extremely cold weather applications or where a continuous length of 100 feet or more of blast hose is used. An electric switch sends a signal through electric cord to open and close the inlet and outlet valves, avoiding the delay that would be experienced with air hose. Electric systems feature an anti-freeze injector accessory, which is optional on pneumatic systems. Electric remotes operate on a compressor's 12-volt system or 120-volt line power. Only 12-volt power reaches the handle for the safety of the operator. The diaphragm outlet valve is an option with the EAC/EDC remotes and is recommended for aggressive or fine-mesh abrasive applications.

SPECIFICATIONS										
Model	Dimensions Dia x Height	Standard Working Pressure	Capacity Cu Ft.	Portable or Stationary	Piping (I.D.)	ACS Option	Remote Controls Pneu. or Elec.	Metering Valve	Pop-up Valve & O-ring	
1028	10" x 28"	125 psi	1/2 cu. ft.	Portable	1/2"	Not Available	TLR 50 pneu. only	MSV	01242 01245	
1042	10" x 42"	125 psi	1 cu. ft.	Portable	1/2"	Not Available	TLR 50 pneu. only	MSV	01242 01245	
1642	16" x 42"	150 psi	2 cu. ft.	Portable & Stationary	1"	Available	TLR 100 or Quantum pneu. or elec.	FSV	03699 02325	
1648	16" x 48"	150 psi	3 cu. ft.	Portable & Stationary	1" or 1-1/4"	Available	TLR 100, 300, or Quantum pneu. or elec.	FSV or Quantum	03699 02325	
2443	24" x 43"	150 psi	6 cu. ft.	Portable	1" or 1-1/4"	Not Available	TLR 100 or 300 pneu. or elec.	LPV	03699 02325	
2452	24" x 52"	150 psi	6 cu. ft.	Portable & Stationary	1" or 1-1/4"	Available	TLR 100, 300, or Quantum pneu. or elec.	FSV or Quantum	03699 02325	
2463	24" x 63"	150 psi	8 cu. ft.	Portable & Stationary	1-1/4"	Available	Quantum pressure hold only	Auto Quantum only	03699 02325	
3054	30" x 54"	150 psi	7 cu. ft.	Stationary	1-1/4"	Available	TLR 300 or Quantum pneu. or elec.	FSV or Quantum	03699 02325	
3079	30" x 79"	150 psi	14 cu. ft. (pot & hopper)	Stationary	1-1/4"	Available	TLR 300 or Quantum pneu. or elec.	FSV or Quantum	03699 02325	
3661	36" x 61"	150 psi	10 cu. ft.	Stationary	1-1/4"	Available	TLR 300 or Quantum pneu. or elec.	FSV or Quantum	03699** 02325	
3680	36" x 80"	150 psi	20 cu. ft.	Stationary	1-1/4"	Available	TLR 300 or Quantum pneu. or elec.	FSV or Quantum	03699 02325	

NOTES:

** 10 cu. ft. machines manufactured before 1983 use different pop-up valve and seat. Consult your Clemco distributor for details.

MSV, FSV, and LPV abrasive metering valves are suitable for blasting with mineral and slag expendable media. The Quantum metering valve handles all common media including steel grit.

ACS is an optional accessory for TLR pressure release remotes with Quantum metering valves and is standard on machines with Quantum pressure hold remotes.

Remote Controls:

Remote control systems have valves matched in size to the blast machine piping. Remote control system styles vary to suit the blasting operation or application. Pneumatic remote controls work best with blast hose lengths up to 100 ft.; and Electric remotes, powered electro-pneumatically, are for hose lengths greater than 100 ft. TLR 100D, 300D, 100DC, and 300DC feature the diaphragm outlet valve. The diaphragm outlet valve is recommended when using aggressive abrasive or fine mesh abrasive (50 mesh or finer).

Machine	Pressure-Release		Pressure-Release w/ACS		Pressure-Hold		Pneumatic or Electric	
Piping Size	Pneumatic	Electric	Pneumatic	Electric	Pneumatic	Electric		
1/2"	TLR 50	_	_	_	_	_	Pneumatic only	
1"	TLR 100	EAC 100 or EDC 100	TLR 100C	EAC 100C or EDC 100C	_ _	_ _	Pneumatic or electric	
1-1/4"	TLR 300	EAC 300 or EDC 300	TLR 300C	EAC 300C or EDC 300C	Quantum Remote Controls Single and dual operator systems avail- able; consult distributor for details.		Pneumatic or electric	

Piping Size: Size varies with pressure vessel capacity. Choose larger diameter piping for high production operations.

Pressure-Release Remotes: Pressurize/depressurize machine by

pressing/releasing handle — simplest system to operate.

Pressure-Release Remotes with Abrasive Cut-off: Allows the operator to

stop the flow of abrasive to blow off the surface after blasting.

Pressure-Hold Remotes: Keep the blast machine under pressure for frequent starting and stopping.

ISO 9001 certified. Clemco is committed to continuous product improvement. Specifications are subject to change without notice.

Distributed by: